



OMTP

VISUAL VOICE MAIL INTERFACE SPECIFICATION

VERSION:	v1.3
STATUS:	Published
DATE OF LAST EDIT:	June 11 th , 2010
OWNER:	OMTP Limited



CONTENTS

1	Int	RODUCTION	5
1.1	Do	CUMENT PURPOSE	5
1.2	Bu	SINESS RATIONALE	5
1.3	INT	ENDED AUDIENCE	6
1.4	Co	MPLIANCE REQUIREMENTS	6
2	VV	M INTERFACES OVERVIEW	7
2.1	ME	SSAGE RETRIEVAL INTERFACE DESCRIPTION	8
	2.1.1 2.1.2 2.1.3 2.1.4 2.1.5	Message Retrieval: IMAP4 Command Reference	18 18 19
2.2	ME	SSAGE DEPOSIT INTERFACE DESCRIPTION	26
	2.2.1 2.2.2 2.2.3	Standard Message Deposit Header Reference VVM Specific Message Deposit Header Reference Message Deposit Attachment Header Reference	30
2.3	TU	I Password Changes Interface Description	32
	2.3.1 2.3.2	Change Password Request SyntaxChange Password Response Syntax	32 34
2.4	Сн	ANGE TUI LANGUAGE INTERFACE DESCRIPTION	35
	2.4.1 2.4.2	Change Language Request SyntaxChange Language Response Syntax	
2.5	CLO	OSE NUT INTERFACE DESCRIPTION	38
	2.5.1 2.5.2	Close NUT Request SyntaxClose NUT Response Syntax	
2.6		DEMAND AUDIO MESSAGE TRANSCRIPTION COMMAND RVICES FROM VISUAL VOICE MAIL CLIENT	39
	2.6.1 2.6.2 2.6.3 2.6.4	On-demand Transcription Request Syntax On-demand transcription Response Syntax Automatic Transcription Service START/STOP Request Syntax Automatic Transcription Service START/STOP Response Syntax	39 40
2.7		IDELINES FOR GREETINGS AND VOICE SIGNATURE	
		NAGEMENT	
	2.7.1 2.7.2 2.7.3	Uploading a Greeting or VS	44

© 2010 OMTP Ltd. All rights reserved. No part of this document may be reproduced or transmitted in any form or by any means without prior written permission from OMTP Ltd.



2.8	Pro	OVISIONING STATUS	48
2.9	VV	M SMS Interface Description	50
	2.9.1 2.9.2	System Originated SMS Messages	50 66
2.1	0 VV	M Message Command Examples	73
	2.10.1 2.10.2 2.10.3 2.10.4 2.10.5 2.10.6 2.10.7 2.10.8 2.10.9 2.10.10 2.10.11 2.10.12	Greeting Message Example	
2.1	1 Rei	FERENCE	87
	2.11.1 2.11.2 2.11.3	RFC Compliance Related to Internet Mail RFC Compliance Related to IMAP4 RFC Compliance Related to SMTP	87
3	Аві	BREVIATIONS	89

The information contained in this document represents the current view held by OMTP Limited on the issues discussed as of the date of publication.

This document is provided "as is" with no warranties whatsoever including any warranty of merchantability, non-infringement, or fitness for any particular purpose. All liability (including liability for infringement of any property rights) relating to the use of information in this document is disclaimed. No license, express or implied, to any intellectual property rights are granted herein.

This document is distributed for informational purposes only and is subject to change without notice. Readers should not design products based solely on this document.

Each Open Mobile Terminal Platform member and participant has agreed to use reasonable endeavours to inform the Open Mobile Terminal Platform in a timely manner of Essential IPR as it becomes aware that the Essential IPR is related to the prepared or published specification. The declared Essential IPR is publicly available to members and participants of the Open Mobile Terminal Platform and may be found on the "OMTP IPR Declarations" list at the OMTP Members Access Area.

The Open Mobile Terminal Platform has not conducted an independent IPR review of this document and the information contained herein, and makes no representations or warranties regarding third party IPR, including without limitation patents, copyrights or trade secret rights. This document may contain inventions for which you must obtain licenses from third parties before making, using or selling the inventions.



Page 4 of 89 OMTP PUBLISHED

1 Introduction



The aim of this document is to provide a Technical Recommendation for an open and standardised Visual Voice Mail (VVM) interface protocol which VVM clients may use to interact with a voice mail server. The key functions of this interface will be support of:

- Message Retrieval
- Message Upload
- VVM Management
- Greeting Management
- Provisioning

The document will not define how a VVM client looks nor will it define the general behaviour of a client/user interface or the manner in which a user shall interact with the user interface. The definition of the protocol may however imply certain client and/or user behaviours. The intention of the document is to ensure that the standard functionality of voice mail servers may be accessed through a range of VVM clients via a defined interface. This approach leaves scope for operators and vendors to differentiate their products.

1.2 Business Rationale

The growth of VVM services and possible new business models is restrained by the lack of a standardised client side interface to the voice mail server.

Native support on terminals for a voice mail interface will significantly improve the overall user experience, which in turn will encourage wider use of voice mail services.

If vendors are able to support a single VVM interface their time to market and associated costs shall be reduced.

A standardised interface definition shall allow client developers to focus on producing better clients rather than modifying clients to work with multiple interfaces.

Having only one interface to support will improve the ability of an operator to provide the VVM service on a variety of terminals, roll out the service more quickly and contain operational expenditure.

A number of VVM implementations currently exist in the market, however, service deployment is at a nascent stage and therefore market fragmentation can still be prevented. It is imperative that vendors and operators achieve quick agreement on the core VVM interface.

© 2010 OMTP Ltd. All rights reserved. No part of this document may be reproduced or transmitted in any form or by any means without prior written permission from OMTP Ltd.

OPEN MOBILE TERMINAL PLATFORM

1.3 INTENDED AUDIENCE

The audience for this document includes:

- Network operators who define specific requirements for VVM clients to be delivered on mobile Terminals which are delivered in accordance with the operators mobile requirements documents.
- OMTP Terminal vendors, i.e. equipment and technology vendors who will deliver VVM clients on their Terminals.
- Third party providers of VVM clients and servers.
- Other projects inside OMTP that will take these requirements as input.

1.4 COMPLIANCE REQUIREMENTS

Conformance to this document does not offer a partial compliance option at the individual requirements level as is the case with most OMTP requirements documents. Conformance may only be stated if the vendor is 100% compliant to all aspects of the recommendation.

This document is a Technical Recommendation for an open and standardised VVM interface protocol. VVM clients may use the interface protocol to interact with a voice mail server. The compliance statement encompasses only the interface protocol and does not state compliance to VVM functionalities implemented.

© 2010 OMTP Ltd. All rights reserved. No part of this document may be reproduced or transmitted in any form or by any means without prior written permission from OMTP Ltd.

OM TP OPEN MOBILE TERMINAL PLATFORM

2 VVM INTERFACES OVERVIEW



The VVM service enables third parties to develop terminal client applications for subscribers to manage their mailbox messages. Subscribers can use the VVM client on their terminals to listen to messages, delete messages, and compose messages.

The following actions can be performed from the VVM client:

- Message Retrieval: As described in section 2.1.
- Message Deposit: As described in section 2.2.
- TUI (Telephony User Interface) Password Changes: As described in section 2.3
- **TUI Language Settings Changes**: As described in section 2.4.
- NUT (New User Tutorial) Session Disabling: As described in section 2.5.
- Greeting and VS (Voice Signature) Management: As described in section 2.6.

Examples of VVM message commands and responses are provided in section 2.10.

SMS (Short Message Service) messages sent between the VVM service and client, used to notify the client about events in the subscriber mailbox, query the subscriber's provisioning status and activate and deactivate the service are described in section 2.9. Subscriber provisioning statuses are described in section 2.8.

The VVM service complies with Request for Change (RFC) standards referenced in section 2.11.

© 2010 OMTP Ltd. All rights reserved. No part of this document may be reproduced or transmitted in any form or by any means without prior written permission from OMTP Ltd.

Page 7 of 89 OMTP PUBLISHED

2.1 Message Retrieval Interface Description

The VVM client communicates with the VVM server via a standard IMAP4 protocol for message retrieval. In addition to the IMAP4 RFC, some extensions have been added to enable the client to perform certain mailbox configuration actions, such as changing the Telephony User Interface (TUI) password and language.

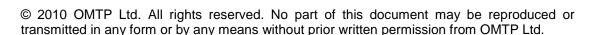
The number of concurrent IMAP4 sessions for a single client has a configurable limit. The client must log out at the end of a session.

Commands used during the IMAP4 message retrieval sessions are described in section 2.1.1.

The headers included in the messages retrieved via the VVM service are described in section 2.1.5.

Message types and attachment formats supported by the VVM message retrieval sessions are described in sections 2.1.2 and 2.1.3.

Some TUI features are limited by the VVM service, as described in section 2.1.4.



OM TP OPEN MOBILE TEMPINAL



The VVM service supports the IMAP4 commands listed in Table 1, with some restrictions described in this chapter. Other IMAP4 extensions are not supported, unless specifically stated.



Command Name	RFC Reference
APPEND	RFC3501
AUTHENTICATE	RFC3501 for the DIGEST-
	MD5 algorithm (RFC 2831)
	only
CAPABILITY	RFC3501
CHECK	RFC3501
CLOSE	RFC3501
EXAMINE	RFC3501
EXPUNGE	RFC3501
FETCH	RFC3501
GETMETADATA	RFC5464
GETQUOTAROOT	RFC2087
GETQUOTA	RFC2087
LIST	RFC3501
LOGIN	RFC3501
LOGOUT	RFC3501
NOOP	RFC3501
SEARCH	RFC3501
SELECT	RFC3501
SETMETADATA	RFC5464
STARTTLS	RFC3501
STATUS	RFC3501
STORE	RFC3501
UID	RFC3501

Table 1 Supported IMAP4 Commands

When a server receives a command that is not listed in Table 1 and which thee server does not support, it will respond with the following error message:

NO command not allowed

© 2010 OMTP Ltd. All rights reserved. No part of this document may be reproduced or transmitted in any form or by any means without prior written permission from OMTP Ltd.

Page 9 of 89 OMTP PUBLISHED

2.1.1.1 APPEND

The VVM service supports the APPEND command, as described in RFC3501.

The APPEND command is not supported on the Inbox folder. The APPEND command can be used only to append a new greeting to the Greetings folder.

If the APPEND command is performed on the Inbox folder, the system returns the following error message:

NO command not allowed

The APPENDUID response code described in RFC4315 is supported. However, commands described in RFC4315 are not supported.



Page 10 of 89 OMTP PUBLISHED



2.1.1.2 AUTHENTICATE

The VVM service supports the AUTHENTICATE command described in RFC3501 for the DIGEST-MD5 algorithm (RFC2831) only.

The AUTHENTICATE command includes the following credentials:

Username: Defines the subscriber's IMAP4 user name as received in the STATUS SMS

Password: Defines the VVM service password, and is either the subscriber's IMAP4 password or the TUI password, depending on the system setup.

The IMAP4 password is sent in the STATUS SMS message. If a TUI password is used, it must be set by the user.

The table below describes error messages that can be returned for the AUTHENTICATE command.

Error	Description	
NO unknown user	The subscriber can not be located in the system.	
NO unknown	The Client Type or Protocol Version is unknown.	
client		
NO invalid	The password received from the client does not match	
password	the password defined in the subscriber's profile.	
NO mailbox not	The subscriber's mailbox has not yet been initialised via	
initialized	the TUI (the VVM server can, by configuration, reject	
	login attempts if the subscriber has not changed the	
	default password/greeting via the TUI).	
NO service is not	The subscriber has not been provisioned for the VVM	
provisioned	service.	
NO service is not	The subscriber is provisioned for the VVM service but	
activated	the VVM service is currently not active (the VVM server	
	can, by configuration, reject login attempts in such cases	
	also)	
NO user is	The Voice Mail Blocked flag in the subscriber's profile is	
blocked	set to YES.	
No application	There is a system error preventing authentication	
error		

Table 2 AUTHENTICATE Command Error Messages

Page 11 of 89 OMTP PUBLISHED

^{© 2010} OMTP Ltd. All rights reserved. No part of this document may be reproduced or transmitted in any form or by any means without prior written permission from OMTP Ltd.

2.1.1.3 CAPABILITY

The VVM service supports the CAPABILITY command, as described in RFC3501.



Note: The untagged response returned by the server indicates which authentication mechanisms are supported. Currently AUTH=DIGEST-MD5 and STARTTLS LOGINDISABLED are returned.

The QUOTA IMAP4 extension (RFC2087) and the IMAP METADATA extension (RFC5464) are also supported, as indicated in the CAPABILITY response.

2.1.1.4 FETCH

The VVM service supports the FETCH command, as described in RFC3501.

Note: The Fetch item RFC822.SIZE, in addition to ALL, FAST, and FULL Fetch macros, return an inaccurate size value.

Upon receiving the Fetch Body content, the attachment is transcoded to the format supported by the client. The size returned with the Fetch item RFC822.SIZE command is the size of the original attachment format, as stored in the server and not necessarily the size of the content sent to the client after the server performed any transcoding.

A Partial Body Fetch, such as **BODY[<section>]<<partial>>** is not currently supported. If a partial fetch command is performed, the system returns the following error message:

NO command not allowed

If the user has no credit, the system may return the following error message:

NO reservation failed

2.1.1.5 GETMETADATA

The GETMETADATA command, as defined in RFC5464, is used for the client to query the VVM server about some information. The "depth" and "maxsize" command options are not supported.

All parameter names are defined in a namespace, with the following prefix: "/private/VVM/"

© 2010 OMTP Ltd. All rights reserved. No part of this document may be reproduced or transmitted in any form or by any means without prior written permission from OMTP Ltd.

Page 12 of 89 OMTP PUBLISHED

Table 3 Parameters supported by GETMETADATA, lists the parameters to be managed by the GETMETADATA command. It is envisaged that any new parameters included in this protocol will be managed via the METADATA extension rather than via SMS.



Variable	Values	Comment
GreetingTypesAllowed	Comma Separated List of zero or more of: personal voiceSignature busyGreeting noAnswerGreeting extendedAbsenceGreeting	This parameter defines the list of the greeting announcements supported by the VVM server.

Table 3 Parameters supported by GETMETADATA

Example of usage for the allowed greeting:

```
C: a GETMETADATA "" /private/VVM/GreetingTypesAllowed
S: * METADATA "" (/private/VVM/GreetingTypesAllowed
personal, voiceSignature, busyGreeting)
S: a OK GETMETADATA complete
```

The possible error responses are:

```
S: a BAD GETMETADATA invalid parameter
S: a NO GETMETADATA application error
```

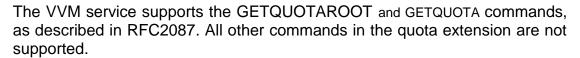
If the GETMETADATA command is used with parameters not defined in RFC5464 or not supported by the server, the error response will be:

```
S: a BAD GETMETADATA invalid command
S: a BAD GETMETADATA command not allowed
```

© 2010 OMTP Ltd. All rights reserved. No part of this document may be reproduced or transmitted in any form or by any means without prior written permission from OMTP Ltd.

Page 13 of 89 OMTP PUBLISHED

2.1.1.6 GETQUOTAROOT and GETQUOTA Commands





Both the GETQUOTAROOT and GETQUOTA responses include the total quota and the quota per media types for all mailbox folders. The following is the GETQUOTA response syntax:

QUOTA "" (STORAGE [occupied] [total] MESSAGE [occupied] [total] MESSAGE-soft [occupied] [total] empty-call-capture [occupied] [total] empty-call-capture-soft [occupied] [total] number [occupied] [total] number-soft [occupied] [total] fax [occupied] [total] fax-soft [occupied] [total] voice [occupied] [total] voice-soft [occupied] [total] video-soft [occupied] [total] x-voice-greeting [occupied] [total] x-voice-greeting-soft [occupied] [total])

Where:

- The media type returned in the GETQUOTAROOT or GETQUOTA responses depends on the media types supported in the system, including the following:
 - Voice
 - o Fax
 - Video
 - Greeting
 - Empty Call Capture
 - NUMBER message

Additional media types might be returned in the response. Such media types shall be ignored by the client.

- The soft quota represents the quota on which the subscriber is being notified.
- The returned units depend on system initial setup. The default setup is as follows:
 - Voice messages = Length in seconds
 - Video messages = Length in seconds
 - Fax messages = Number of pages

© 2010 OMTP Ltd. All rights reserved. No part of this document may be reproduced or transmitted in any form or by any means without prior written permission from OMTP Ltd.

Page 14 of 89 OMTP PUBLISHED

- Greetings messages = Length in seconds
- STORAGE = Size in KB
- Empty Call Capture and NUMBER messages = number of messages

The VVM service can be configured to return total storage only or a specific media type, such as voice only, fax only, video only, or greeting only. In this case the response syntax is as follows:

* QUOTA "" (STORAGE [occupied][total])

2.1.1.7 LOGIN

The VVM service supports the LOGIN command, as described in RFC3501.

For the error messages that can be returned for the LOGIN command, refer to Table 2 AUTHENTICATE Command Error Messages.

2.1.1.8 SEARCH

The VVM service supports the SEARCH command, as described in RFC3501.

Note: The BODY, LARGER, SMALLER, and TEXT search criteria must not be used. SEARCH commands performed with one of these attributes can respond with incorrect results, due to the differences between the media format stored in the server and the format returned to the client upon the Body Fetch command.

2.1.1.9 SETMETADATA

The SETMETADATA command, as defined in the RFC5464, is used for the client to set annotations, and it is only available in authenticated or selected states.

All parameter names for this command are defined in a namespace, with the following prefix: "/private/VVM/". It is envisaged that any new parameters included in the protocol will be managed via the METADATA extension rather than via SMS.

Table 4 **Parameters supported by SETMETADATA**, lists the parameters which are supported for the VVM service:

© 2010 OMTP Ltd. All rights reserved. No part of this document may be reproduced or transmitted in any form or by any means without prior written permission from OMTP Ltd.

OM TP OPEN MOBILE TERMINAL PLATFORM



Variable	Values	Comment
Accept	A list of the media formats supported by the VVM client. Legal values:	This parameter defines the media formats supported by the client.
	List of one or more voice media types listed in Table 5 separated by a comma (,).	A SETMETADATA command shall be issued by the client at the beginning of an IMAP session, right after a successful authentication with the VVM server.

Table 4 Parameters supported by SETMETADATA

Example of usage for the allowed greeting:

```
C: a SETMETADATA "" (/private/VVM/Accept
```

S: a OK SETMETADATA complete

Possible error responses are:

S: a BAD invalid parameter (wrong parameters)

S: a NO application error (server error)

S: a BAD SETMETADATA unrecognized IMAP4 command (for backward compatibility in case of new client working against old server)

2.1.1.10 STARTTLS

The VVM service supports the STARTTLS command, as described in RFC3501.

© 2010 OMTP Ltd. All rights reserved. No part of this document may be reproduced or transmitted in any form or by any means without prior written permission from OMTP Ltd.

Page 16 of 89 OMTP PUBLISHED

[&]quot;audio/amr,audio/wav; codec=g711a")



2.1.1.11 STATUS

The VVM service supports the STATUS command, as described in RFC3501.

The client application must not perform the STATUS command on the Greetings folder. The VVM server synchronises the greetings in the Greetings folder with the greeting in the TUI storage upon a SELECT Greetings command. If the STATUS command is performed on the greeting folder, the system returns the following error message:

NO command not allowed

2.1.1.12 Supported IMAP4 Flags

The following standard IMAP4 flags are supported by the VVM service:

- \Seen: Indicates that the message was played
- \Deleted: Indicates that the message was deleted
- \Recent: Indicates that the message is "recently" arrived in this mailbox

Note: Other standard or non-standard IMAP4 flags, must not be set by the client, except for the \$CNS-Greeting-On flag (see section 2.7).

If non-supported flags are set by the client, the system returns the following error message:

NO command not allowed

© 2010 OMTP Ltd. All rights reserved. No part of this document may be reproduced or transmitted in any form or by any means without prior written permission from OMTP Ltd.

Page 17 of 89 OMTP PUBLISHED



2.1.2 Message Retrieval: Supported Message Types

The following message types can be retrieved via the VVM service:

- Voice
- Video
- Fax
- ECC (Empty Call Capture): An empty voice message.
- **NM** (**Number Message**): An empty voice message including the number to which the reply is sent.
- MDN (Message Disposition Notification): A system message advising the subscriber whether the message has been displayed, deleted, dispatched, or denied
- **DSN (Delivery Status Notification):** A system message notifying the subscriber of the message delivery status (Delivered, Failed, or Delayed).
- **Infotainment:** A voice message deposited directly to the subscriber mailbox by an external application.

2.1.3 Message Retrieval: Supported Attachment Formats

Upon a Fetch Body command, the VVM server transcodes the message attachment to a format supported by the client. A message may have multiple attachments or components. Depending on how the TUI formats forwarded messages, a component may also encapsulate multiple components.

All attachments are encoded in base64.

The table below lists the file formats supported by the protocol.

Attachment Type	File Formats	MIME Types
Voice and	AMR 12200	audio/amr
Greeting attachments	WAV g711a WAV g711u	audio/wav; codec="g711a" audio/wav; codec="g711u"
	QCELP 13300 EVRC, 13000	audio/qcelp audio/evrc
Video attachments	3gpp h263_amr	<pre>video/3gpp; codec="h263_amr"</pre>
Fax attachments	PDF	application/pdf
Scripted Text	Text	plain/text

Table 5 Supported Attachment Formats

Page 18 of 89 OMTP PUBLISHED

^{© 2010} OMTP Ltd. All rights reserved. No part of this document may be reproduced or transmitted in any form or by any means without prior written permission from OMTP Ltd.

2.1.4 VVM TUI FEATURES LIMITATIONS

The VVM service has the following limitations relating to specific TUI features:

- Re-save: When a message is re-saved via the TUI, the original message is deleted and the internal date of the new message reflects the last date in which the message was re-saved. The original message deposit date can be obtained from the message Date header.
- ECC from the same Calling Line Identification (CLI)
 Aggregation: When ECC messages from the same CLI
 are aggregated, the internal date of the resulted message
 reflects the last missed call date. The date in which the
 ECC was first issued can be obtained from message Date
 header.

Note: When these TUI features are used, the UID of the message on which the action was executed changes.

2.1.5 Message Retrieval Header Reference

The following types of headers are returned to the VVM client during message retrieval sessions:

- Standard Root Level Message Retrieval Header Reference: Describes the standard message headers returned in the root level of the message
- VVM Specific Root Level Message Retrieval Header Reference: Describes the VVM specific message headers returned in the root level of the message
- Attachment Message Retrieval Header Reference:
 Describes the message header returned at the attachment level of the message

For examples of MIME messages, see VVM Message Command Examples.

© 2010 OMTP Ltd. All rights reserved. No part of this document may be reproduced or transmitted in any form or by any means without prior written permission from OMTP Ltd.

OM TP OPEN MOBILE TERMINAL PLATFORM

2.1.5.1 Root Level Message Retrieval Header Reference

The following headers are returned to the VVM client during message retrieval sessions at the root level:



From

Description: Defines the message originator.

This header is mandatory.

Note: In case of a restricted CLI, the VVM client should not rely on the From field, because the default value can change depending on the voice mail

deployment.

Legal Values: The phone number of the message originator, including the domain, in the following format:

<phone-number>@<domain name>

Default Value:In case of a restricted CLI,

Unknown@<domain name>

The client recognizes that the CLI is restricted if the left side of the email address is not a

numeric phone number.

То

Description: Defines the phone line numbers associated

with the message. Multiple addresses are separated by commas. This header is

mandatory.

Legal Values: <main-phone>@<domain name>

Default Value: N/A

© 2010 OMTP Ltd. All rights reserved. No part of this document may be reproduced or transmitted in any form or by any means without prior written permission from OMTP Ltd.

Page 20 of 89 OMTP PUBLISHED

Date

Description: Defines the date that the message was sent.

This header is mandatory.

Note: It is the responsibility of the client to display dates in the time-zone of the client. The message received date is accessed from the internal date message attribute. The Internal date may not reflect the actual received time of the message when the Resave or ECC aggregation features are used via the TUI (see VVM TUI Features Limitations).

Legal Values: As defined in RFC2822.

Default Value: N/A

Example:

Sun, 2 Sep 2007 07:36:05 +0000 (UTC)

Subject

Description: Determines the message subject.

This header is optional.

Note: The VVM client should not rely on the Subject header to detect the message type. The message type should be detected according to the Message-Context header.

Legal Values: Alphanumeric string (maximum length 90

characters).

Default Value: N/A



Message-Context

Description: Determines the message context.

This header is mandatory.

For MDN and DSN message types, this header

specifies the original message type.

Legal Values: Voice-message

Video-message Fax-message

X-empty-call-capture-message

X-number-message

X-voice-infotainment-message

Default Value: N/A

Content-Duration

Description: Defines the length of the message, and is

returned only for voice and video messages. This header is mandatory for voice and video

messages.

Legal Values: Length of voice or video content, in seconds.

Default Value: N/A

© 2010 OMTP Ltd. All rights reserved. No part of this document may be reproduced or transmitted in any form or by any means without prior written permission from OMTP Ltd.

OPEN MOBILE TERMINAL PLATFORM

Content-Type

Description: The message content type. This header is

used to recognize MDN and DSN messages.

This header is mandatory.

Note: The VVM client can use this header value to distinguish between MDN or DSN

messages and other messages.

Legal Values: For voice messages: Multipart/voice-message

or Multipart/mixed

For fax messages: Multipart/fax-message or

Multipart/mixed

For video messages: Multipart/video-message

or Multipart/mixed

For ECC and number messages: Text/Plain For DSN messages: Multipart/report: report-

type=delivery-status

For MDN messages: Multipart/report; report-type=receipt-disposition-notification (or report-

type=disposition-notification)

For Infotainment messages: multipart/mixed

Default Value: N/A

MIME-Version

Description: Determines the MIME version.

This header is mandatory.

Legal Values: 1.0 (Voice Version 2.0)

Default Value:1.0 (Voice Version 2.0)

Importance

Description: Determines the message priority.

This header is optional.

Legal Values: Normal

High

Default Value: Normal

© 2010 OMTP Ltd. All rights reserved. No part of this document may be reproduced or transmitted in any form or by any means without prior written permission from OMTP Ltd.



Sensitivity

Description: Determines the message sensitivity.

This header is optional.

Legal Values: Private

Confidential Personal

Default Value: N/A

X-Content-Pages

Description: Defines the number of fax pages in a fax

message, and is relevant only for fax

messages.

This header is mandatory for fax messages.

Legal Values: Integer

Default Value: N/A

X-Original-Msg-UID

Description: Used in case the message is the result of on-demand

(asynchronous) transcription that replaced an original voice message. It contains the UID of that original voice message which no longer exists in the voice mail

system (and may exist in the client cache).

This header is optional.

Note: The current message contains both voice message and the text

transcription.

Legal Values: UID as defined in RFC 3501

Default Value: N/A

2.1.5.2 Attachment Message Retrieval Header Reference

The following header is returned to the VVM client during message retrieval sessions per attachment:

Content-Type

Description: Determines the attachment content type.

© 2010 OMTP Ltd. All rights reserved. No part of this document may be reproduced or transmitted in any form or by any means without prior written permission from OMTP Ltd.

Page 24 of 89 OMTP PUBLISHED



The **name** and **application** parameters can optionally be added to this header.



This header is mandatory.

Legal Values: For Voice Messages:

audio/wav; codec=g711a audio/wav; codec=g711u

audio/amr audio/qcelp

For Fax Messages: application/pdf

For Video Messages:

video/3gpp; codec="h263_amr" For Scripted Voice Messages:

text/plain

For nested messages:

Message/rfc822

Default Value: N/A

X-Transcription

Description: This header is added to text attachments

(transcription result). It contains the content ID

of the transcripted attachment.

This header is optional.

Legal Values: Source-ID= <id>, id value MUST equal to the

value of Content-ID header of the transcripted body part (Content-ID header legal value is

according to RFC 2111)

Default Value: N/A

© 2010 OMTP Ltd. All rights reserved. No part of this document may be reproduced or transmitted in any form or by any means without prior written permission from OMTP Ltd.

Page 25 of 89



2.2 Message Deposit Interface Description

The VVM service supports voice message deposit via the Simple Mail Transfer Protocol (SMTP) protocol as described in RFC2821. SMTP authentication uses the AUTH mechanism command as described in RFC 2554.

The client may optionally use STARTTLS from RFC2595, RFC3207, RFC4642 for session encryption.

In the SMTP AUTH (Digest MD5) command, the client is authenticated with a predefined username and password, supplied as part of the STATUS SMS.

For an example of an SMTP authentication command, see SMTP MD5 Authentication Example.

Note: Only voice messages can be deposited via the VVM service.

Only the Digest-MD5 algorithm is supported in the AUTH mechanism command.

Delivery Status Notification (DSN) messages are deposited in the sender's mailbox if one of the message recipients was not located. See Voice DSN Message Example for an example of DSN.

For details about the headers included in deposited messages, see:

- Standard Message Deposit Header Reference (section 2.2.1): Describes message deposit headers that require specific values
- VVM Specific Message Deposit Header Reference (section 2.2.2): Describes additional headers that can be added to the deposited message
- Message Deposit Attachment Header Reference (section 2.2.3):
 Describes attachment headers that require specific values

When forwarding or replying, the original should be attached as a message [RFC822] mime component. Putting the original as a message [RFC822] component in the reply/forward preserves all the header information of the original message. The TUI might need this information. The VVM server might have to reformat the message to the format that the TUI expects.

2.2.1 STANDARD MESSAGE DEPOSIT HEADER REFERENCE

The following RFC2822 message deposit headers require specific values:

© 2010 OMTP Ltd. All rights reserved. No part of this document may be reproduced or transmitted in any form or by any means without prior written permission from OMTP Ltd.

Page 26 of 89 OMTP PUBLISHED

From

Description: The Phone number and domain of the

message sender.

This header is mandatory.

Legal Values: <phone-number>@<domain name>

Default Value: N/A

Example: 1234@Example.com

То

Description: Defines the message addressee. Multiple

addresses are separated by commas.

This header is mandatory.

Note: RCPT TO envelope headers are used to resolve the destination. The VVM client must set the RCPT TO envelope header in

addition to the message TO field.

Legal Values: <main-phone>@<domain name>

Default Value: N/A

Date

Description: Defines the date that the message was sent.

This header is mandatory.

Legal Values: Date and time as defined by RFC2822

Default Value: N/A

=xampie:

Sun, 2 Sep 2007 07:36:05 +0000 (UTC)

Subject

Description: Defines the message subject.

This header is optional.

Note: The subject header is not available via TUI sessions, and can be displayed through web UI

access.



^{© 2010} OMTP Ltd. All rights reserved. No part of this document may be reproduced or transmitted in any form or by any means without prior written permission from OMTP Ltd.

The subject set by the client may be overridden by the VVM system with default

Legal Values: Alphanumeric string (maximum length 90

characters)

Default Value: N/A

Description: Defines the standard header for message

presentation, based on RFC 3458.

This header is mandatory.

Legal Values: Voice-message

Default Value: N/A

Description: Defines the length of the message in

seconds.

This header is mandatory.

Legal Values: Integer

Default Value: N/A

Description: Determines the message content-type.

This header is mandatory.

Legal Values: Multipart/mixed;

Default Value: N/A

Description: Defines the MIME version.

This header is mandatory.

Legal Values: 1.0

Default Value: N/A

© 2010 OMTP Ltd. All rights reserved. No part of this document may be reproduced or transmitted in any form or by any means without prior written permission from OMTP Ltd.





Importance

Description: Defines the message importance.

This header is optional.

Legal Values: High

Normal (including Low importance)

Default Value:Normal

Sensitivity

Description: Determines the message sensitivity.

This is an optional header.

Legal Values: Private

Confidential Personal

Default Value: N/A

Expires

Description: Determines the message expiration date,

after which the message is automatically

purged by the server periodic process.

This is an optional header.

Legal Values: Date in the following format:

DAY, D MMM YYYY HH:MM:SS (+-)TTTT

Default Value: N/A

Example:

Sun, 10 Mar 2005 18:16:02 +0200



2.2.2 VVM Specific Message Deposit Header Reference

The following additional header fields can be added to the deposited message:

X-CNS-Messaging-Action

Description: Determines the messaging action of the

message.

This header is relevant only for messages created using a messaging service and is

applicable only to some VVM systems.

This header is optional.

Legal Values: reply = Indicates that the message is a reply

to a subscriber's message

forward = Indicates that the message was forwarded to the subscriber by another

subscriber

Default Value: N/A

2.2.3 Message Deposit Attachment Header Reference

The following headers must be set by the VVM client in the attachment level:

Content-Type

Description: Determines the attachment content-type.

This header is mandatory.

Legal Values: message/rfc822

Multipart/mixed

See Table 5 Supported Attachment Formats

for list of content-types.

Default Value: N/A

Content-Transfer-Encoding

Description: Determines the content transfer encoding.

This header is mandatory.

Legal Values: base64

© 2010 OMTP Ltd. All rights reserved. No part of this document may be reproduced or transmitted in any form or by any means without prior written permission from OMTP Ltd.

Page 30 of 89 OMTP PUBLISHED

Default Value: N/A

Content-Disposition

Description: Determines the attachment, along with the

filename.

The voice mail system ignores the path for the

file.

This header is mandatory.

Legal Values: attachment; filename="<file name>"

Default Value: N/A

Example:

attachment; filename="test.wav"

Content-Duration

Description: Defines the length of the voice attachment in

seconds.

This header is mandatory.

Legal Values: Integer

Default Value: N/A

OM TP OPEN MOBILE TERMINAL PLATEDRM



2.3 TUI PASSWORD CHANGES INTERFACE DESCRIPTION

The VVM service enables the client to change the subscriber's TUI password via a custom IMAP4 command. The change password command can be invoked only in the authenticated state, meaning that the user must be in the authenticated IMAP4 session.

The password must be made up of numeric digits only.

The password minimum and maximum length will be sent to the client in the STATUS SMS message (see STATUS SMS Description (System Originated)).

For details about the command syntax used to change TUI passwords, see:

- Change Password Request Syntax (<u>section</u> 2.3.1)
- Change Password Response Syntax (<u>section</u> 2.3.2)

2.3.1 CHANGE PASSWORD REQUEST SYNTAX

The change password request syntax is as follows:

CNS1 XCHANGE_TUI_PWD PWD=<Value> OLD_PWD=<Value>

The change password request syntax uses the following parameters:



Description: Defines the new TUI password.

This parameter is mandatory.

Legal Values: Integer

Default Value:N/A



Description: The current TUI password that is being

replaced.

This parameter is mandatory.

Legal Values: Integer

Default Value: N/A

In case of invalid command syntax, the

following error is returned:

© 2010 OMTP Ltd. All rights reserved. No part of this document may be reproduced or transmitted in any form or by any means without prior written permission from OMTP Ltd.

Page 32 of 89 OMTP PUBLISHED

No unknown command



© 2010 OMTP Ltd. All rights reserved. No part of this document may be reproduced or transmitted in any form or by any means without prior written permission from OMTP Ltd.



2.3.2 CHANGE PASSWORD RESPONSE SYNTAX

Upon successfully changing the password, the following response is returned:

CNS1 OK password changed successfully

The following errors can also be returned in the change password response:

CNS1 NO password too short
CNS1 NO password too long

CNS1 NO password too weak

CNS1 NO old password mismatch

CNS1 NO password contains invalid characters

CNS1 NO system error

Page 34 of 89

2.4 Change TUI Language Interface Description

The VVM service enables the client to change the subscriber's voice mail language via a custom IMAP4 command. The change language command can be invoked only in the authenticated state, meaning that the user must be in the authenticated IMAP4 session.



The system supported languages is sent to the client in the STATUS SMS message (see STATUS SMS Description (System Originated))

For details about the command syntax used to change TUI languages, see:

- Change Language Request Syntax (section 2.4.1)
- Change Language Response Syntax (section 2.4.2)

2.4.1 CHANGE LANGUAGE REQUEST SYNTAX

The change language request syntax is as follows:

CNS2 XCHANGE VM LANG LANG=<Language number>

The change language request syntax includes the following parameter:

Lang

Description: Determines the new language, and is one of

the system supported languages as returned in the STATUS SMS (see STATUS SMS Description (System Originated)).

Description (Oystern Originate)

This parameter is mandatory.

Legal Values: String maximum 5 digits in the following

format:

<lang code>.<variant>

The "lang code" is an ISO 639-2 value, 3

characters max

The "variant" is optional and is one (values 0 to 9) digit indicating a speech characteristic or accent extension (for example a male or female voice). The definition of the variant value will be configured in the VVM client and server sides according to the operator policies and requirements.

© 2010 OMTP Ltd. All rights reserved. No part of this document may be reproduced or transmitted in any form or by any means without prior written permission from OMTP Ltd.

Page 35 of 89 OMTP PUBLISHED

Examples of valid values: Lang=eng Lang=eng.1



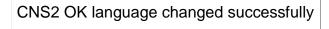
Default Value:N/A

In case of invalid command syntax, the following error message is returned:

No unknown command

2.4.2 CHANGE LANGUAGE RESPONSE SYNTAX

Upon a successful language change, the following response is returned:





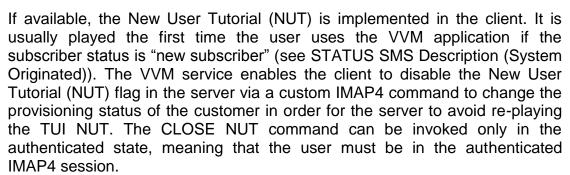
The following possible errors can also be returned in the change language response:

CNS2 NO invalid language

CNS2 NO system problem

Page 37 of 89

2.5 CLOSE NUT INTERFACE DESCRIPTION



For details about the command syntax used to change TUI languages, see:

- CLOSE NUT Request Syntax (section 2.5.1)
- CLOSE NUT Response Syntax (<u>section</u> 2.5.2)

2.5.1 CLOSE NUT REQUEST SYNTAX

The CLOSE NUT request syntax is as follows:

CNS3 XCLOSE_NUT

In case of invalid command syntax, the following error is returned:

No unknown command

2.5.2 CLOSE NUT RESPONSE SYNTAX

Upon successful NUT CLOSE, the following response is returned:

CNS3 OK NUT closed

Note: A successful CLOSE NUT command changes the VVM subscriber provisioning status and triggers a STATUS SMS message (see STATUS SMS Description (System Originated)).

The following error can also be returned as part of the CLOSE NUT response:

CNS3 NO system error



Page 38 of 89 OMTP PUBLISHED

^{© 2010} OMTP Ltd. All rights reserved. No part of this document may be reproduced or transmitted in any form or by any means without prior written permission from OMTP Ltd.

2.6 On Demand Audio Message Transcription Command SERVICES FROM VISUAL VOICE MAIL CLIENT

The VVM service enables the client to order an audio message transcription via a custom IMAP4 command. It allows also START/STOP the transcription service.

For details about the command syntax used to trigger the transcription, see:

- On-demand transcription Request Syntax (section 2.6.1)
- On-demand transcription response Syntax (section 2.6.2)

For details about the command syntax used to START/STOP the service, see:

- START/STOP service request Syntax (section 2.6.3)
- START/STOP service response Syntax (section 2.6.4)

2.6.1 On-DEMAND TRANSCRIPTION REQUEST SYNTAX

The on-demand transcription request syntax is as follows:

CNS4 XTRANSCRIBE_ UID=< UID>

The on-demand transcription request syntax includes the following parameter:

UID

Description: Determines UID of the audio message to be

transcribed on-demand

This parameter is mandatory.

Legal Values: UID as defined in RFC 3501

Default Value: N/A

In case of invalid command syntax, the following error

message is returned:

No unknown command

2.6.2 On-DEMAND TRANSCRIPTION RESPONSE SYNTAX

Upon a successful on-demand transcription request, the following response is returned:

© 2010 OMTP Ltd. All rights reserved. No part of this document may be reproduced or transmitted in any form or by any means without prior written permission from OMTP Ltd.

Page 39 of 89 **OMTP PUBLISHED**

CNS4 OK Transcription order sent successfully



The following possible errors can also be returned in the on-demand transcription response:

CNS4 NO invalid UID

CNS4 NO transcription service not available

CNS4 NO system error

2.6.3 AUTOMATIC TRANSCRIPTION SERVICE START/STOP REQUEST SYNTAX

The VVM service allows the VVM client to control the automatic transcription service status. While the automatic transcription service is enabled, every new voice message deposited to the mailbox will be transcribed.

The automatic transcription START/STOP request syntax is as follows:

CNS5 XTRANSCRIPTION_SERVICE_ STATE=<START|STOP>

The command includes the following parameter:

STATE

Description: Determines the requested state of the

automatic transcription service.

Legal Values: "START" or "STOP" strings

Default Value: N/A

In case of invalid command syntax, the following error message is returned:

No unknown command

2.6.4 AUTOMATIC TRANSCRIPTION SERVICE START/STOP RESPONSE SYNTAX

Upon a successful automatic transcription state change request, the following response is returned:

CNS5 OK Transcription service is now <state>.

© 2010 OMTP Ltd. All rights reserved. No part of this document may be reproduced or transmitted in any form or by any means without prior written permission from OMTP Ltd.

Page 40 of 89 OMTP PUBLISHED

Where <state> is either "stopped" or "started".

The following possible errors can also be returned in the response:



CNS5 NO Transcription service remains unchanged
CNS5 NO Transcription service unreachable
CNS5 NO system error

2.7 Guidelines for Greetings and Voice Signature Management



The VVM service enables the client to manage personalised greetings and voice signatures. Not all voice mail users want to leave a fully personalised greeting. The Voice Signature (VS) option allows users to leave a very short recording typically a couple of seconds long. The Voice Mail System would use this message, the voice signature, to replace the phone number in the default system voice mail greeting that a user hears when the call is diverted to the voice mail system. Thus, for example, instead of hearing the response "You have reached the mailbox of 12345678910, please leave a message after the beep", one would hear "You have reached the mailbox of Michel Arnaud, please leave a message after the beep".

Greetings (personalised and VS) are stored in the server in the subscriber's Greetings Folder, in the format of a multipart-mixed message with an audio attachment. Personalised greetings and VS are distinguished by a specific header, as described in section 2.7.3.

Several personalised greetings or VS can be flagged as "ON". This flag indicates to the server that these messages are to be used by the voice mail system in the TUI session, according to the voice mail logic.

If several greetings of the same type are simultaneously flagged as (\$CNS-Greeting-On) the voice mail system will play the one with the smallest message-sequence. If no personalised greeting or VS are flagged as (\$CNS-Greeting-On) then the default system voice mail greeting will be played by the voice mail system.

Greeting headers that require specific values and are set by the VVM client are described in <u>section</u> 2.7.3.

See the following for details about how to upload or delete greetings or VSs from the Greetings Folder on the VVM server:

- Uploading a Greeting or VS section 2.7.1
- Deleting a Greeting or VS section 2.7.2

Note:

Greeting management error responses are formatted according to the IMAP4 standard.

In order to perform actions on the Greetings folder, the client application must issue the SELECT GREETINGS command.

© 2010 OMTP Ltd. All rights reserved. No part of this document may be reproduced or transmitted in any form or by any means without prior written permission from OMTP Ltd.

Page 42 of 89 OMTP PUBLISHED

The client application must not perform STATUS command on the Greetings Folder.



2.7.1 UPLOADING A GREETING OR VS

This procedure describes how to upload a personalised greeting or VS to the Greetings Folder.

How:

- 1. Use the IMAP4 APPEND command to append the message to the Greetings Folder.
- 2. In order to activate a greeting, set the **\$CNS-Greeting-On** flag.

Note:

The VVM client can append several personalised greetings and several VS to the Greetings folder, up to the quota limit.

The flag can be set as part of the APPEND command or with a dedicated store command.

The client must limit the recorded greeting or VS length according to the maximum greeting or VS length received in the STATUS SMS message (see STATUS SMS Description (System Originated)).

© 2010 OMTP Ltd. All rights reserved. No part of this document may be reproduced or transmitted in any form or by any means without prior written permission from OMTP Ltd.

Page 43 of 89 OMTP PUBLISHED

2.7.2 DELETING A GREETING OR VS

This procedure describes how to delete a greeting or VS from the Greetings Folder.



How:

- 1. Flag the greeting or VS as deleted.
- 2. Send the Expunge command.

Note:

Deleted greetings or VS flagged as **(\$CNS-Greeting-On)** are not played by the VVM system, and the default greeting is played instead.

2.7.3 GREETING HEADER REFERENCE

The following greeting and VS headers require specific values, and must be set by the client.

X-CNS-Greeting-Type

Description: Determines the greeting type. This header is mandatory.

Legal Values: normal-greeting For Personalised greeting

voice-signature For VS (Name greeting)

busy-greeting For a personalised greeting when busy. If not recorded, normal greeting is used. If recorded, the normal greeting is used for the "no-answer" case, and the busy-greeting used for the "busy" case.

extended-absence-greeting If this greeting is flagged "on", it takes precedence over "normal" and "no-answer" greetings.

Default Value:N/A

© 2010 OMTP Ltd. All rights reserved. No part of this document may be reproduced or transmitted in any form or by any means without prior written permission from OMTP Ltd.

Page 44 of 89 OMTP PUBLISHED



From

Description: The phone number@Domain of the message

sender.

This header value is ignored by the server.

Legal Values: N/A
Default Value: N/A

Subject

Description: Defines the message subject.

This header value is ignored by the server.

Legal Values: N/A
Default Value: N/A

Content-Type

Description: Determines the message content type.

This header is mandatory and appears in the message header and in the MIME part

header.

The greeting must include a single voice

attachment at the root level only.

Legal Values: Message header content-type: multipart/mixed;

[boundary=<boundary -string>]

MIME part content-type (must be encoded in

base64):

The valid values are the audio MIME types in

Table 5 Supported Attachment Formats

Default Value: N/A

То

Description: Defines the message addressee.

This header value is ignored by the server.

Legal Values: N/A
Default Value: N/A

MIME-Version

Description: Defines the MIME version.

This header is mandatory.

Legal Values: 1.0

Default Value: N/A

Content-Transfer-Encoding

Description: Defines the content transfer encoding.

This header is mandatory.

© 2010 OMTP Ltd. All rights reserved. No part of this document may be reproduced or transmitted in any form or by any means without prior written permission from OMTP Ltd.



Legal Values: base64 **Default Value**:N/A



© 2010 OMTP Ltd. All rights reserved. No part of this document may be reproduced or transmitted in any form or by any means without prior written permission from OMTP Ltd.

OM TP OPEN MOBILE TERMINAL PLATFORM

2.8 Provisioning Status

The provisioning status of a subscriber determines their access level to VVM services.

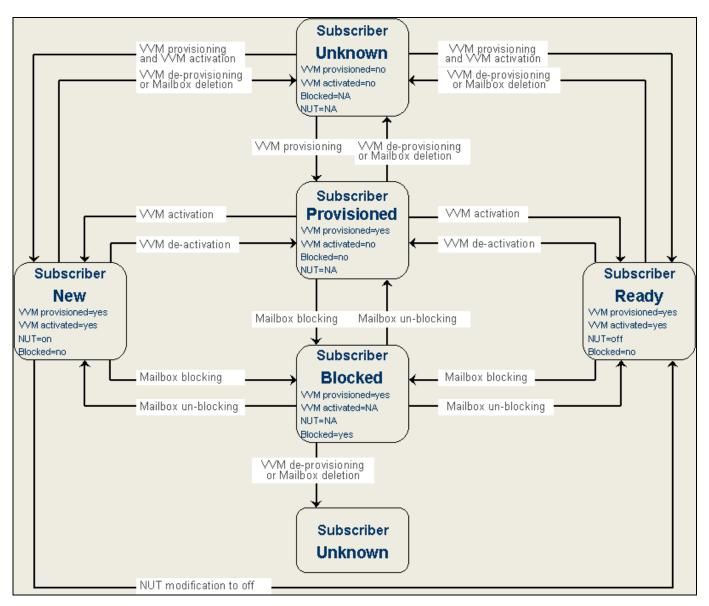


Figure 1: VVM Provisioning Status Transitions

Page 48 of 89 OMTP PUBLISHED

^{© 2010} OMTP Ltd. All rights reserved. No part of this document may be reproduced or transmitted in any form or by any means without prior written permission from OMTP Ltd.

The table below describes the possible status of VVM provisioning.

VVM Provisioning Status	Description	VVM Service Impact	
Subscriber	The subscriber is not	VVM service is not active:	
Unknown	provisioned to the VVM service or does not have a mailbox in the voice mail system	 SYNC SMS will not be sent from the server. The server may send legacy notifications for voice mail deposit. STATUS SMS may be sent from the server. The client must not initiate IMAP4 sessions. The server will block IMAP4 session initiation attempts. 	
Subscriber Provisioned	The subscriber is provisioned to the VVM service, while the VVM service is not activated yet.	 VVM service is temporarily not active: SYNC SMS will not be sent from the server. The server may send legacy notifications for voice mail deposit. STATUS SMS may be sent from the server. The VVM server will block IMAP4 session initiation attempts. The VVM client may send activate SMS to change provisioning status to New or Ready. 	
Subscriber New	The subscriber is provisioned to the VVM service, and the VVM service is active, while the subscriber has not gone through NUT (New User Tutorial) session.	 VVM service is active: SYNC SMS may be sent from the server. The server may send legacy notifications for voice mail deposit. STATUS SMS may be sent from the server. The VVM server allows IMAP4 session initiation attempts. The VVM client may issue CLOSE_NUT command (to change provisioning status to READY). The VVM client may send de-activate SMS to change the provisioning status to Provisioned. 	
Subscriber Ready	The subscriber is provisioned to the VVM service, and the VVM service is active, while the subscriber has already gone through NUT session.	 VVM service is active: SYNC SMS may be sent from the server. The server may send legacy notifications for voice mail deposit. STATUS SMS may be sent from the server. The VVM server allows IMAP4 session initiation attempts. The VVM client may send de-activate SMS to change the provisioning status to Provisioned 	
Subscriber Blocked	The subscriber mailbox is Blocked	 VVM service is temporarily not active: SYNC SMS may be sent from the server. The server may send legacy notifications for voice mail deposit. STATUS SMS may be sent from the server. The VVM server will block IMAP4 session initiation attempts. 	

Table 4: VVM Provisioning States

© 2010 OMTP Ltd. All rights reserved. No part of this document may be reproduced or transmitted in any form or by any means without prior written permission from OMTP Ltd.

Page 49 of 89 OMTP PUBLISHED



2.9 VVM SMS INTERFACE DESCRIPTION

The VVM service includes the following types of SMS messages:

- System Originated SMS Messages: SMS messages sent to the VVM client to notify the client about a specific event in the subscriber's mailbox or profile.
- Mobile (Client) Originated SMS Messages: SMS messages that enable the client to query the system about the subscriber's status, as well as to turn the service notifications on or off.

The SMS format is based on the Terminal type, which is stored in the subscriber's profile either during the service activation process (see Activate SMS (Client Originated)) or by the operator's customer support.

The VVM service sends the VVM notifications to the client's VVM application port. The notifications have specific characteristics, as described in System Originated SMS Message Characteristics.

Note: Depending on the Terminal type, it is possible to configure the VVM service to send legacy notifications in addition to the VVM notifications, in order to support a scenario in which the VVM subscriber SIM is switched to a non-VVM enabled Terminal that cannot process VVM notifications.

If regular notifications are sent in addition to VVM notifications, it is the responsibility of the client to filter out the regular notifications according to the SMS source address or SMS Protocol Identifier.

2.9.1 System Originated SMS Messages

The VVM service sends the following SMS messages to the client:

 SYNC SMS: Notifies the client that the status of a message or greeting in the mailbox may have been changed.

For details see SYNC SMS Description (System Originated).

 STATUS SMS: Notifies the client that the VVM subscriber's provisioning status was changed.

For details see STATUS SMS Description (System Originated).

© 2010 OMTP Ltd. All rights reserved. No part of this document may be reproduced or transmitted in any form or by any means without prior written permission from OMTP Ltd.

OPEN MOBILE TERMINAL PLATFORM The maximum length for system originated SMS messages is 160 characters for 7bit encoding and 140 characters for 8bit encoding. It is recommended not to exceed the maximum SMS message length.



If the SMS message exceeds the maximum message length, the Short Message Service Centre (SMSC) for both the operator and the client must support SMS concatenation.

For more details about system originated SMS messages, see System Originated SMS Message Characteristics.

2.9.1.1 SYNC SMS Description (System Originated)

SYNC SMS messages are sent from the system to the client in order to notify the client that the status of a message or greeting in the mailbox may have changed. A SYNC SMS message will be sent when:

A new message has been deposited in the subscriber's mailbox,

Additionally a SYNC SMS may be sent when one or more of the following events occur:

- Message purge due to retention time exceeded,
- TUI session logout.
- Greeting changed via the TUI, including a personalised greeting or VS recorded or deleted.

In the SYNC SMS message, both the Client prefix and Prefix fields are followed by a colon (:), and all other fields are followed by semicolons (;). Each field is represented by the field name, an equal sign (=), and a legal value. Spaces are not allowed between parameters, although parameter values may include spaces.

For details about SYNC SMS notification messages see SYNC SMS Field Reference and SYNC SMS Notification Examples.

2.9.1.2 SYNC SMS Field Reference

The following fields are used in SYNC SMS text that is sent to the VVM client:

Page 51 of 89 OMTP PUBLISHED

^{© 2010} OMTP Ltd. All rights reserved. No part of this document may be reproduced or transmitted in any form or by any means without prior written permission from OMTP Ltd.



Client prefix

Description: The definition is dependant on the client. Also

see Client prefix in Activate SMS section

2.9.2.2.

This field is mandatory.

Legal Values: Configurable string, unlimited length, always

followed by a colon (:)

Default Value://VVM

Prefix

Description: Determines the SMS type.

This field is always followed by a colon (:).

This field is mandatory.

Legal Values: String, maximum four characters

SYNC

Default Value:SYNC

ev

Description: Determines the event that triggered the SYNC

SMS.

This field is mandatory.

Legal Values: String, maximum three characters;

NM = New message deposit, or update of a

message with a text transcription,

MBU = Mailbox update, including TUI session

end or message purge,

GU = Greetings/VS update.

Default Value: N/A



Description: Defines the message UID.

This field is returned for new message events only, and the value can be used by the client for the IMAP4

FETCH command, used to retrieve the message.

^{© 2010} OMTP Ltd. All rights reserved. No part of this document may be reproduced or transmitted in any form or by any means without prior written permission from OMTP Ltd.

This field is mandatory.

Legal Values: New message UID, maximum 21 digits.

Default Value:N/A



C

Description: Defines the number of new messages in the

inbox.

The client may use this field to show the

number of new messages.

This field is mandatory.

Legal Values: Integer, maximum five digits.

Default Value: N/A

t

Description: Determines the message type. This field is

returned for new message events only.

The client may use this field to show the type

of message.

This field is mandatory.

Legal Values: Maximum length one character;

v = Voice,

o = Video,

f = Fax,

i = Infotainment,

e = ECC.

Default Value: N/A



Description: Defines the message sender (message

originator Mobile Subscriber Integrated Services Digital Network Number (MSISDN)). This field is returned for new message events only.

This field is not returned if the CLI is restricted.

© 2010 OMTP Ltd. All rights reserved. No part of this document may be reproduced or transmitted in any form or by any means without prior written permission from OMTP Ltd.

Page 53 of 89 OMTP PUBLISHED

The client may use this field to show the message sender before initiating IMAP communication.

This field is mandatory.

Legal Values: Numeric string (phone number in E164

format), maximum length 29 digits (30

including the null terminator).

Default Value: N/A



Description: Defines the deposit date and time, in the time

zone of the VM server. This field is returned

for new message events only.

The client may use this field to show the deposit time before initiating IMAP

communication.

This field is mandatory.

Legal Values: Date and time in DD/MM/YYYY HH:MM TZ

format.

Maximum length 22 characters.

Default Value: N/A

Example:

02/08/2008 12:53 +0200

Description: Determines the message length.

This field is returned for new message events only.

This field is dependent on system configuration, and is used in the default setup. The client may use this field to show the length of message before initiating IMAP

communication.

This field is mandatory.

Legal Values: Numeric string, maximum five digits, as

follows:

Voice, Video, and Infotainment messages:

Length in seconds,

Fax messages: Number of pages, Number and ECC messages: 0.

© 2010 OMTP Ltd. All rights reserved. No part of this document may be reproduced or transmitted in any form or by any means without prior written permission from OMTP Ltd.



Default Value:0



2.9.1.3 SYNC SMS Notification Examples

The following is an example of system originated SYNC SMS notifications:

//VVM:SYNC:ev=NM;id=3446456;c=1;t=v;s=01234567898;dt=02/08/2008 12:53 +0200;l=30

Fields used in the SYNC SMS messages are described in SYNC SMS Field Reference.

2.9.1.4 STATUS SMS Description (System Originated)

STATUS SMS messages are sent from the system to the client to notify the client about provisioning status changes. The VVM client is also able to query the VVM service for the current status.

For details about provisioning status, see section 2.8.

In the STATUS SMS message, the mandatory Client prefix field is following by a colon (:), as well as the mandatory Prefix field. All other fields are followed by semicolons (;). Each field is represented by the field name, an equal sign (=), and a legal value. Spaces are not allowed.

For details about STATUS SMS notification messages see STATUS SMS Field Reference and STATUS SMS Field Examples.

© 2010 OMTP Ltd. All rights reserved. No part of this document may be reproduced or transmitted in any form or by any means without prior written permission from OMTP Ltd.

Page 55 of 89 OMTP PUBLISHED

2.9.1.5 STATUS SMS Field Reference

The following fields are used in the STATUS SMS text that is sent to the VVM client:



Client prefix

Description: The definition is dependant on the client. Also

see Client prefix in Activate SMS section

2.9.2.2.

This field is mandatory.

Legal Values: Configurable string, unlimited length, always

followed by a colon (:).

Default Value://VVM

Prefix

Description: Determines the SMS type.

This field is always followed by a colon (:)

This field is mandatory.

Legal Values: String, maximum six characters

STATUS

Default Value:STATUS



Description: Determines the subscriber's provisioning

status.

For details about provisioning status transitions, see

section 2.8.

This field is mandatory.

Note: Depending on system configuration, the st value

may appear between quotation marks.

For example:

st="N"

Legal Values: Maximum length one character

N = Subscriber New R = Subscriber Ready

© 2010 OMTP Ltd. All rights reserved. No part of this document may be reproduced or transmitted in any form or by any means without prior written permission from OMTP Ltd.

Page 56 of 89 OMTP PUBLISHED

P = Subscriber Provisioned

U = Subscriber Unknown

B = Subscriber Blocked

Default Value: N/A



Description: Determines the return code. When the VVM provisioning status is unknown one of the following codes is returned:

> Mailbox unknown: The user is unknown by the voice mail system, he does not have any voice mail box provisioned, even with a non-VVM service.

> VVM not provisioned: The user has a voice mail box provisioned on the voice mail system, but he does not belong to a class of service allowing him to use the VVM service.

> VVM not activated: The user has been provisioned with a VVM service on the system but the VVM service activation has failed.

> VVM client unknown: The Client Type or Protocol Version is unknown.

> VVM mailbox not initialised: The subscriber's mailbox has not yet been initialized via the TUI, so the VVM service cannot be activated.

This field is mandatory.

Legal Values: Maximum length one character;

0 = Success,

1 = System error,

2 = Subscriber error,

3 = Mailbox unknown,

4 = VVM not activated,

5 = VVM not provisioned,

6 = VVM client unknown,

7 = VVM mailbox not initialised.

Default Value: N/A





rs

Description: Provide a URL.

This URL may be used by the client to reach a server, in order for the user to subscribe to the VVM service.

This field may be returned when the return

code (rc) is "VVM not provisioned".

Legal Values: String, maximum 100 characters

Default Value: N/A



Description: Determines the IMAP4/SMTP server IP

address or Fully Qualified Domain Name.

This field is mandatory, but is not returned for

U and B events (see st).

Legal Values: Prefix followed by VVM server IP address or

Fully Qualified Domain Name, maximum

length 30 characters.

1:<IP address>

2:<FQDN>

Default Value: N/A



Description: Determines the TUI access number.

This field is mandatory.

The client may use this field to show the

visual voicemail TUI number.

Legal Values: A telephone number, up to 16 digits.

Default Value: N/A

© 2010 OMTP Ltd. All rights reserved. No part of this document may be reproduced or transmitted in any form or by any means without prior written permission from OMTP Ltd.

Page 58 of 89



Description: Determines the destination number used for

addressing the VVM service. The destination number is used for a client originating SMS. This number is also configured in the Terminal but may be different in value. The VVM client must always use the latest number

received from the server.

This field is not returned for U and B provisioning status (i.e. st=U or st=B).

This field is mandatory.

Legal Values: destination number, maximum length 30

characters.

Default Value: N/A



Description: Determines the IMAP4 listening port.

This field is not returned for U and B events

(see st).

This field is mandatory.

Legal Values: IMAP4 port, maximum length 10 digits.

Default Value: N/A



Description: Determines the SMTP listening port.

The client may use this field for SMTP deposits.

This field is not returned for U and B

provisioning status (i.e. st=U or st=B).

This field is mandatory.

Legal Values: SMTP port, maximum length 10 digits.

0 in case the server does not support SMTP protocol

Default Value: N/A

© 2010 OMTP Ltd. All rights reserved. No part of this document may be reproduced or transmitted in any form or by any means without prior written permission from OMTP Ltd.





Description: Determines the IMAP4 user name that is used

upon LOGIN, including domain.

This field is not returned for U and B events

(see st).

This field is mandatory.

Legal Values: IMAP4 username, maximum length 50

characters.

Default Value: N/A



Description: Determines the IMAP4 password that is used

upon login.

This field is mandatory, but is not returned for

U and B events (see st).

Legal Values: IMAP4 password, maximum length 30

characters.

Default Value: N/A



Description: Determines the list of languages supported by

the VVM system.

This field is used together with the change language

command (see section 2.4).

This field is not returned for U and B

provisioning status (i.e. st=U or st=B).

This field is mandatory.

Legal Values: String, maximum length 36 characters.

Multiple values are separated by a pipe (|).

A language value will be in the following

format:

<lang code>.<variant>

The "lang code" is an ISO 639-2 value, 3

characters max

© 2010 OMTP Ltd. All rights reserved. No part of this document may be reproduced or transmitted in any form or by any means without prior written permission from OMTP Ltd.





The "variant" is one digit indicating a speech characteristic or accent extension (for example a male or female voice). The variant is optional. The definition of the variant value will be configured in the VVM client and server sides according to the operator policies and requirements.

Example of valid value: lang=eng.1|eng.2|fre|ita|ger.1|ger.2

Default Value: N/A



Description: Defines the maximum greeting length

allowed, in seconds.

This field is not returned for U and B

provisioning status (i.e. st=U or st=B).

The client may use the field for the Record Greeting feature (see Guidelines for

Greetings and VS Management).

This field is mandatory.

Legal Values: Integer, maximum three digits.

Default Value: N/A

vs_len

Description: Defines the maximum VS length allowed, in

seconds.

This field is not returned for U and B

provisioning status (i.e. st=U or st=B).

The client may use the field for the Record VS feature (see Guidelines for Greetings and VS

Management).

This field is mandatory.

Legal Values: Integer, maximum three digits.

Default Value:N/A

© 2010 OMTP Ltd. All rights reserved. No part of this document may be reproduced or transmitted in any form or by any means without prior written permission from OMTP Ltd.

Page 61 of 89 OMTP PUBLISHED



pw_len

Description: Defines the minimum and maximum TUI

password length allowed.

This field is used together with the change Password

command (see section 2.3.1).

This field is not returned for U and B

provisioning status (i.e. st=U or st=B).

The client may use the field for the TUI Password feature (see TUI Password

Changes Interface Description).

This field is mandatory.

Legal Values: String, maximum five characters, in the

following format:

<min length>-<max length>

Default Value: N/A

smtp_u

Description: Defines the username used upon SMTP

authentication.

The client may use it for SMTP deposits.

This field is not returned for U and B

provisioning status (i.e. st=U or st=B).

This field is mandatory.

Legal Values: String, unlimited length.

0 in case the server does not support

SMTP protocol

Default Value: N/A

smtp_pw

Description: Defines the SMTP password used upon

SMTP authentication.

The client may use it for SMTP deposits.

This field is not returned for U and B

provisioning status (i.e. st=U or st=B).

This field is mandatory.

© 2010 OMTP Ltd. All rights reserved. No part of this document may be reproduced or transmitted in any form or by any means without prior written permission from OMTP Ltd.

Page 62 of 89

Legal Values: String, unlimited length.

0 in case the server does not support SMTP protocol



Default Value: N/A

pm

Description: Defines if the pin code must be reset by the

user at the VVM service activation.

This field is sent only for new provisioning status. This parameter, if set to Yes, does not prevent the client to activate the VVM service, but is an indication which may be used by the client as a condition to

close the NUT.

This field is mandatory.

Legal Values: String, Maximum 1 character:

Y N

Default Value: N

am

Description: Defines if a personal greeting or a voice

signature must be reset by the user at the

VVM service activation.

This field is sent only for new provisioning status.

If this parameter is set to Yes, it does not prevent the client activating the VVM service, but it is an indication which may be used by the client as a condition to

close the NUT.

This field is mandatory.

Legal Values: String, Maximum 1 character;

G = normal greeting,

V = voice signature,

© 2010 OMTP Ltd. All rights reserved. No part of this document may be reproduced or transmitted in any form or by any means without prior written permission from OMTP Ltd.

Page 63 of 89 OMTP PUBLISHED

B = Both the normal greeting and the voice signature,

N = Neither.

Default Value: N



Description: Defines the VVM server capabilities for a text

transcription of a voice message.

This field is not returned for U and B

provisioning status (i.e. st=U or st=B).

This field is mandatory.

Legal Values: String, Maximum 1 character;

N = none (no voice to text capabilities),

D = on user demand,

A = automatic (for all messages), B = both automatic and on demand.

Default Value: N



Description: Defines the current state of the text

transcription service for voice messages.

This field is not returned for U and B

provisioning status (i.e. st=U or st=B).

This field is mandatory.

Legal Values: String, Maximum 1 character;

0 = OFF, 1 = ON.

Default Value: 0

2.9.1.6 STATUS SMS Field Examples

The following are examples of STATUS SMS notifications:

© 2010 OMTP Ltd. All rights reserved. No part of this document may be reproduced or transmitted in any form or by any means without prior written permission from OMTP Ltd.

Page 64 of 89 OMTP PUBLISHED





The fields used in STATUS SMS notifications are described in STATUS SMS Field Reference.

© 2010 OMTP Ltd. All rights reserved. No part of this document may be reproduced or transmitted in any form or by any means without prior written permission from OMTP Ltd.

Page 65 of 89 OMTP PUBLISHED

2.9.1.7 System Originated SMS Message Characteristics

The outgoing SMS can be configured on the server according to the client type.



For example, the default SMS configuration of a binary message sent by the server is according to TS23.040. An example of such a message is:

- **ESM class** = 64 (for using UDH),
- **Data coding** = 4 (8-bit encoding),
- **Protocol ID** = 64 (Type 0 message indicating the mobile to acknowledge the message silently),
- **Application Port Addressing scheme in UDH** = 5 (16bit address,
- **Destination Application Port Address** = client's listening port on the Terminal by client as defined in section 2.9.2.2,
- **Replace flag** = 1 (replace) for the following service types:
 - For SYNC SMS messages due to Inbox change,
 - For STATUS and deactivate response SMS messages,
 - For SYNC SMS messages due to Greeting change.

These SMS parameters can be customised on the server.

2.9.2 Mobile (Client) Originated SMS Messages

The client can send SMS messages to the server to do the following:

- Query the provisioning status of the subscriber, using a STATUS SMS message (see STATUS SMS (Client Originated)).
- Activate the service (see Activate SMS (Client Originated), section 2.9.2.2.
- Deactivate the service (see Deactivate SMS (Client Originated), section 2.9.2.3.

The VVM client sends the SMS messages to a destination number that is configured into the VVM client (see also the field dn in section 2.9.1.5). Upon receiving the VVM client SMS message, the SMSC finds the relevant VVM system and transfers the received SMS as an AT message. The VVM service then sends a response to the VVM client that sent the original message.

© 2010 OMTP Ltd. All rights reserved. No part of this document may be reproduced or transmitted in any form or by any means without prior written permission from OMTP Ltd.

Note: The client must not depend on reliable delivery, and may retry a command that has not returned a response.



2.9.2.1 STATUS SMS (Client Originated)

The VVM client can send a STATUS SMS message to query the system about the provisioning status of the subscriber and the VVM server service settings.

The following is an example of a client originated STATUS SMS message:

STATUS:pv=<value>;ct=<value>;pt=<value>;<Clientprefix>

ct

Description: Determines the client type.

This field is mandatory.

Legal Values: String, (up to 30 characters).

Default Value: N/A

Client prefix

Description: This field may be used by the VVM client to

change the default client prefix value "//VVM" which is included in the SYNC and STATUS SMS (see sections 2.9.1.2 and 2.9.1.5).. If not used by the client in the Activate SMS, the client prefix value sent in SYNC and STATUS SMS will remain as default. As an example, some VVM clients may need the client prefix to include a specific keyword and port number for client wakeup

(instead of UDH).

Legal Values: Configurable string (up to 30 characters),

always followed by a colon (:).

Default Value: N/A

© 2010 OMTP Ltd. All rights reserved. No part of this document may be reproduced or transmitted in any form or by any means without prior written permission from OMTP Ltd.

Page 67 of 89 OMTP PUBLISHED



Description: Application port 16 bit address (as described

in 3GPP TS 23.040). This is the destination Terminal port number which the client is listening. The server may use this value for the destination application port address in the system-originated SMS message (see example in Section 2.9.1.7).

In case the value is set to 0, the server may not send a binary message but either a legacy message or a different network specific message. The value of which is dependent on the client

This is a mandatory field.

Legal Values: Configurable string, maximum length = 30 characters.

1 – 16999: Application port addressing for GSM-networks.

0: Non-GSM networks and legacy notifications.

Default Value: N/A



Description: Determines the protocol version. For

example, version 1.3 of the protocol takes the

value 13.

This field is mandatory.

Legal Values: 10-99

Default Value: 13

Upon receiving a STATUS query from the client, a STATUS SMS response is returned, as described in STATUS SMS Description (System Originated).

Note: The STATUS SMS message is case-sensitive.

2.9.2.2 Activate SMS (Client Originated)

The client can send an Activate SMS in the following situations:

© 2010 OMTP Ltd. All rights reserved. No part of this document may be reproduced or transmitted in any form or by any means without prior written permission from OMTP Ltd.

OPEN MOBILE TERMINAL PLATFORM



- To activate the service (change the VVM provisioning status from Subscriber Provisioned to Subscriber New or Subscriber Ready). Once the service is activated, VVM notifications are sent to the client.
- To inform the server about a new client type, that is specified in the SMS and is saved in the subscriber profile.
- Every time the user puts a new SIMCARD in the mobile to inform the server about the client capabilities.

The following is the Activate SMS message syntax:

Activate:pv=<value>;ct=<value>;pt=<value>;<Clientprefix>

An Activate SMS message updates the subscriber's VVM provisioning status and some Client information and results in a STATUS SMS, as described in STATUS SMS Description (System Originated).

If the Activate SMS message is not successful, the following failure response is sent:

//VVM:STATUS:st=U;rc=<error code>



Description: Determines the client type.

This field is mandatory.

Legal Values: String, (up to 30 characters).

Default Value: N/A

© 2010 OMTP Ltd. All rights reserved. No part of this document may be reproduced or transmitted in any form or by any means without prior written permission from OMTP Ltd.

Page 69 of 89 OMTP PUBLISHED

Client prefix

Description: This field may be used by the VVM client to change the default client prefix value "//VVM" which is included in the SYNC and STATUS SMS (see sections 2.9.1.2 and 2.9.1.5). If not used by the client in the Activate SMS, the client prefix value sent in SYNC and STATUS SMS will remain as default. As an example, some VVM clients may need the client prefix to include a specific keyword and port number for client wakeup (instead of UDH).

Legal Values: Configurable string (up to 30 characters),

always followed by a colon (:).

Default Value: N/A



Description: Application port 16 bit address (as described in 3GPP TS 23.040). This is the Terminal destination port number where the client is listening. The server may use this value for the destination application port address in the system-originated SMS message (see example in Section 2.9.1.7).

> In case the value is set to 0, the server may not send a binary message but either a legacy message or a different network specific message. The value is dependent on the client.

This is a mandatory field.

Legal Values: Configurable string, maximum length = 30 characters:

> 1 – 16999: Application port addressing for GSM-networks,

0: Non-GSM networks and legacy notifications.

Default Value: N/A

© 2010 OMTP Ltd. All rights reserved. No part of this document may be reproduced or transmitted in any form or by any means without prior written permission from OMTP Ltd.



pν

Description: Determines the protocol version without a

decimal point. For example version 1.3 of the

protocol takes the value 13.

This field is mandatory

Legal Values: 10-99

Default Value: 13

2.9.2.3 Deactivate SMS (Client Originated)

The client can send a Deactivate SMS message to deactivate the service. No VVM SYNC notifications are sent to the client after service deactivation.

The following is the Deactivate SMS message syntax:

Deactivate:pv=<value>;ct=<string>

A Deactivate SMS message updates the subscriber VVM provisioning status and results in a STATUS SMS, as described in STATUS SMS Description (System Originated).

If the Deactivate SMS message is not successful, the following failure response is sent:

//VVM:STATUS:st=U;rc=<error code>



Description: Determines the client type.

This field is mandatory.

Legal Values: String, up to 30 characters.

Default Value: N/A



Description: Determines the protocol version without the

decimal point. For example version 1.3 takes

the value 13.

This field is mandatory.

Legal Values: 10-99

© 2010 OMTP Ltd. All rights reserved. No part of this document may be reproduced or transmitted in any form or by any means without prior written permission from OMTP Ltd.

Page 71 of 89 OMTP PUBLISHED



Default Value: 13



© 2010 OMTP Ltd. All rights reserved. No part of this document may be reproduced or transmitted in any form or by any means without prior written permission from OMTP Ltd.

2.10 VVM Message Command Examples

The following are VVM command and response examples:

- IMAP4 MD5 Authentication Example,
- SMTP MD5 Authentication Example,
- Voice Message Example,
- Video Message Example,
- Fax Message Example,
- ECC Message Example,
- Number Message Example,
- Voice DSN Message Example,
- Voice Message Disposition Notification Message Example,
- Deposit Voice Message Example,
- Greeting Message Example,
- Deposit Voice Message Example.



OM TP OPEN MOBILE

2.10.1 IMAP4 MD5 AUTHENTICATION EXAMPLE

The following example illustrates the use of the required IMAP4 authentication command:

Client: a0001 authenticate digest-md5

cmVhbG09lmVzdTFiLm1zdW5nLnRlc3QiLG5vbmNlPSlyNzlzN

TU4Q0YwQzVGO

UI3NjRFRDJCMkU0RDcwNzY

MjExN0ExlixhbGdvcml0aG09lm1kNS1zZXNzlixxb3A9lmF1dG

gi

Client:

dXNlcm5hbWU9lnZsYWRAdmxhZC5jb20iLHJIYWxtPSJlc3Ux

Yi5tc3VuZy50ZXN

0lixub25jZT0iMjcyMzU1OE

1RjlCNzY0RUQyQjJFNEQ3MDc2MkVDMjlxMTdBMSIsY25vbm

NIPSJNVGs1T1R

Fek1UTTVMakV3TkRnMk1UTXdPVFk9lixuYz

wMDAwMSxxb3A9YXV0aCxkaWdlc3QtdXJpPSJpbWFwL2Vzd

TFiLm1zdW5nLnR

Ic3QiLHJIc3BvbnNIPWU0Y2NhZDJkYTZiNW

10DZIZTEzOWY00TY3ZmU0

Server: +

cnNwYXV0aD1kYjQ0Y2U0ZjdjYzVkZTNIYzkyZmViZWRjOGNIZD

YyMQ== Client:

Server: a0001 OK login successful

For more information about IMAP4, see RFC 2195.

© 2010 OMTP Ltd. All rights reserved. No part of this document may be reproduced or transmitted in any form or by any means without prior written permission from OMTP Ltd.

Page 74 of 89 OMTP PUBLISHED

2.10.2 SMTP MD5 AUTHENTICATION EXAMPLE

The following example illustrates the use of the required SMTP authentication command:



Client: ehlo mta.example.com

Server: 250-esu1c.example.com

250-DSN

250-8BITMIME 250-PIPELINING

250-HELP

250-AUTH DIGEST-MD5 250-DELIVERBY 300

250-MEDIASIZE text:0Kb voice:0sec fax:0pages number:0bytes

empty-call-capture:0bytes voice-infotainment:0sec

250-SIZE OK

Client: auth digest-md5

Server: 334

cmVhbG09ImVzdTFjLmljb212ZXJzZS5jb20iLG5vbmNlPSJBNz

Q3NTJEOEIwNzE2MzIDN0QzQzBCNkNDMjE1Mz

QzMzgwNjQzMTZGlixhbGdvcml0aG09lm1kNS1zZXNzlixxb3A9l

mF1dGgi Client:

dXNlcm5hbWU9lnVzZXlxQGguaClscmVhbG09lmVzdTFjLmljb 212ZXJzZS5

jb20iLG5vbmNIPSJBNzQ3NTJEOElwNzE2MzlDN0Qz QzBCNkNDMjE1MzQzMzgwNjQzMTZGlixjbm9uY2U9lk1UazVP

VEV6TVRNNU

xqRXdORGcyTVRNd09UWT0iLG5jPTAwMDAwMDAxLHFv cD1hdXRoLGRpZ2VzdC11cmk9lmltYXAvZXN1MWMuaWNvbX ZlcnNlLmNvbSls

cmVzcG9uc2U9MDQ5ZmRIODI4OTFjMmJhZTE2OTg1 Y2FIYjRmOWRjNTY=

Server: 334 ...

Server: 235 digest-md5 authentication successful

© 2010 OMTP Ltd. All rights reserved. No part of this document may be reproduced or transmitted in any form or by any means without prior written permission from OMTP Ltd.

Page 75 of 89

2.10.3 VOICE MESSAGE EXAMPLE

The following example illustrates the use of voice message commands:

Return-Path: <>

Received: from msuic1 (10.106.145.31) by MIPS.SITE1 (MIPS

Email Server)

id 45879DD300000196 for 11210@vi.com; Tue, 19 Dec 2006

12:12:09 +0200 subject: voice mail

MIME-Version: 1.0 (Voice Version 2.0) Message-Id: <31.24.2326006@msu31_24>

Content-Type: Multipart/ voice-message; boundary="------

Boundary-00=_90NIQYRXFQQMYJ0CCJD0"

From: 771004@vi.com To: 771000@vi.com Content-Duration: 17

Message-Context: voice-message

Date: Tue, 19 Dec 2006 10:12:09 +0000 (UTC)

-----Boundary-00= 90NIQYRXFQQMYJ0CCJD0

Content-Type: Text/Plain

Content-Transfer-Encoding: 7bit

click on attachment

-----Boundary-00=_90NIQYRXFQQMYJ0CCJD0

Content-Type: audio/amr

Content-Transfer-Encoding: base64

Content-Disposition: attachment; filename="vm.amr"

Content-Duration: 17 [message attachment]

------Boundary-00=_90NIQYRXFQQMYJ0CCJD0--



2.10.4 VIDEO MESSAGE EXAMPLE

The following example illustrates the use of video message commands:

Return-Path: <>

Received: from msuic196 (10.119.37.197) by MIPS.SITE1

(MIPS Email Server)

id 4545A1DF00039933 for 151515@rlcom.com; Wed, 20 Dec

2006 12:13:48 +0200 Subject: video message

MIME-Version: 1.0 (Voice Version 2.0)

Message-Id: <197.195.3706011@msu197_195> Content-Type: Multipart/Mixed; boundary="------

Boundary-00=_7XAKIOLYA1UMYJ0CCJD0"

From: 8390@rlcom.com To: 151515@rlcom.com Content-Duration: 11

Message-Context: video-message

Date: Wed, 20 Dec 2006 07:46:19 +0000 (UTC)

-----Boundary-00=_7XAKIOLYA1UMYJ0CCJD0

Content-Type: Text/Plain

Content-Transfer-Encoding: 7bit

Double-click on the attached video file

------ Boundary-00=_7XAKIOLYA1UMYJ0CCJD0

Content-Type: video/3gpp; codec="h263 amr"

Content-Transfer-Encoding: base64

Content-Disposition: attachment; filename="fffff2df.3gp"

Content-Duration: 11 [message attachment]

------ Boundary-00=_7XAKIOLYA1UMYJ0CCJD0



2.10.5 FAX MESSAGE EXAMPLE

The following example illustrates the use of fax message commands:

Return-Path: <>

Received: from msuic1 (10.106.145.31) by MIPS.SITE1 (MIPS

Email Server)

id 458E1FCB0000183B for 111222333@vi.com; Mon, 25 Dec

2006 17:02:06 +0200 subject: fax mail

MIME-Version: 1.0 (Voice Version 2.0)
Message-Id: <31.24.2326073@msu31 24>

Content-Type: Multipart/fax-message; boundary="------

Boundary-00=_IF4U6KM71OVNTT4D7TH0"

From: 797979@vi.com To: 111222333@vi.com X-Content-Pages: 3

Message-Context: fax-message

Date: Mon, 25 Dec 2006 15:02:06 +0000 (UTC)

------Boundary-00=_IF4U6KM71OVNTT4D7TH0

Content-Type: Text/Plain

Content-Transfer-Encoding: 7bit

click on attachment

------Boundary-00=_IF4U6KM71OVNTT4D7TH0

Content-Type: Application/pdf

Content-Transfer-Encoding: base64

Content-Disposition: attachment; filename="fax123.pdf"

X-Content-Pages: 3 [message attachment]

------Boundary-00=_IF4U6KM71OVNTT4D7TH0--



2.10.6 ECC Message Example

The following example illustrates the use of ECC message commands:

Return-Path: <>

Received: from msuic196 (10.119.37.197) by MIPS.SITE1

(MIPS Email Server)

id 4545A1DF00039C1E for 151515@rlcom.com; Wed, 20 Dec

2006 16:07:41 +0200 subject: empty message

MIME-Version: 1.0 (Voice Version 2.0)

Message-Id: <197.195.3706023@msu197_195>

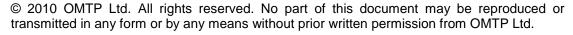
Content-Type: Text/Plain; boundary="----- Boundary-

00=_ZQLK6RB00M3NTT4D7TH0"

From: 4504@rlcom.com To: 151515@rlcom.com

Message-Context: x-empty-call-capture-message Date: Wed, 20 Dec 2006 11:40:11 +0000 (UTC)

4504





2.10.7 NUMBER MESSAGE EXAMPLE

The following example illustrates the use of Number message commands:

Return-Path: <9699999@system.com>

Received: from aplus2 (172.17.5.44) by mips.system.com

(MIPS Email Server)

id 43EB428D00001AFD for 1111111@system.com; Fri, 10 Feb

2006 13:57:21 +0200 subject: number message

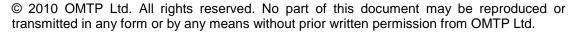
MIME-Version: 1.0 (Voice Version 2.0) Message-Id: <9.6.4252201@msu9_6>

Content-Type: Text/Plain; boundary="----- Boundary-

00=_R5EK7W5NTEPOO49D7TH0" From: message@system.com To: 1111111@system.com

Message-Context: x-number-message Date: Fri, 10 Feb 2006 09:58:39 +0200 (IST)

523



OM TP OPEN MOBILE TERMINAL PLATFORM

2.10.8 Voice DSN Message Example

The following example illustrates the use of Delivery Status Notification (DSN):

Return-Path: <>

Received: from msuic1 (10.106.145.31) by MIPS.SITE1 (MIPS

Email Server)

id 458A53000000D39 for 11410@vi.com; Fri, 22 Dec 2006

05:02:28 +0200

Message-ID: <458A53000000D39@MIPS.SITE1> (added by

postmaster@MIPS.SITE1)

subject: voice mail

Content-Type: Multipart/report; report-type=delivery-status;

boundary="-----Boundary-00= 44NNCQ75B3NNTT4D7TH0"

From: 11310@vi.com To: 11410@vi.com

Date: Fri, 22 Dec 2006 01:02:28 -0200

This multi-part MIME message contains a Delivery Status Notification. If you can see this text, your mail client may not be able to understand MIME formatted messages or DSNs (see RFC 2045 through 2049 for general MIME information

and RFC 3461, RFC 3463 DSN specific information). ------Boundary-00=_44NNCQ75B3NNTT4D7TH0

Content-Type: Text/Plain

-----Boundary-00=_44NNCQ75B3NNTT4D7TH0

Content-Type: Message/Delivery-Status Reporting-MTA: smtp; msung.example.com

Final-Recipient: 11310@vi.com

Action: Failed

Status: 5.4.3 (routing server failure)

------Boundary-00=_44NNCQ75B3NNTT4D7TH0

Content-Type: Message/rfc822

subject: voice mail

MIME-Version: 1.0 (Voice Version 2.0)
Message-Id: <31.24.2326058@msu31_24>

Content-Type: Multipart/voice-message; boundary="------

Boundary-00= 44NNHG35B3NNTT4D7TH0"

From: 11410@vi.com To: 11310@vi.com

© 2010 OMTP Ltd. All rights reserved. No part of this document may be reproduced or transmitted in any form or by any means without prior written permission from OMTP Ltd.



OM TP OPEN MOBILE TERMINAL

Content-Duration: 78

Message-Context: voice-message

Date: Tue, 19 Dec 2006 15:02:26 +0000 (UTC)

-----Boundary-00=_44NNHG35B3NNTT4D7TH0

Content-Type: Text/Plain

Content-Transfer-Encoding: 7bit

-----Boundary-00=_44NNHG35B3NNTT4D7TH0

Content-Type: audio/vnd.cns.inf1 Content-Transfer-Encoding: base64

Content-Disposition: attachment; filename="3ec6c(null).sbc"

Content-Duration: 78 [message attachment]

-----Boundary-00=_44NNHG35B3NNTT4D7TH0--

2.10.9 Voice Message Disposition Notification Message Example

The following example illustrates the use of Message Disposition Notification (MDN) messages:



Return-Path: <>

Received: from aplus2 (172.17.5.44) by mips.system.com

(MIPS Email Server)

id 43EF8A6E00000668 for 1111111 @system.com; Mon, 13

Feb 2006 14:54:28 +0200

Message-ID: <43EF8A6E00000668@mips.system.com>

(added by postmaster@mips.system.com)

subject: voice mail

Content-Type: Multipart/report; report-type=receipt-disposition-notification; boundary="-----Boundary-

00=_XGBMBU3XFQQMYJ0CCJD0"

From: 3333333@system.com To: 1111111@system.com

Date: Wed, 8 Feb 2006 10:55:45 -2200

This multi-part MIME message contains a Message Disposition Notification. If you can see this text, your mail client may not be able to understand MIME formatted messages or MDNs (see RFC 2045 through 2049 for general

MIME information and RFC 3798 for MDN specific

information).

------Boundary-00=_XGBMBU3XFQQMYJ0CCJD0

Content-Type: Text/Plain

-----Boundary-00=_XGBMBU3XFQQMYJ0CCJD0

Content-Type: Message/disposition-notification

Final-Recipient: 3333333@system.com

Disposition: manual-action/MDN-sent-automatically;

displayed

------Boundary-00=_XGBMBU3XFQQMYJ0CCJD0

Content-Type: Message/rfc822

subject: voice mail

MIME-Version: 1.0 (Voice Version 2.0) Message-Id: <9.6.4278007@msu9_6>

Content-Type: Multipart/voice-message; boundary="------

Boundary-00= XGBMGJZXFQQMYJ0CCJD0"

From: 1111111@system.com To: 3333333@system.com

© 2010 OMTP Ltd. All rights reserved. No part of this document may be reproduced or transmitted in any form or by any means without prior written permission from OMTP Ltd.

Page 83 of 89



Content-Duration: 2

Message-Context: voice-message

Date: Mon, 13 Feb 2006 10:44:36 +0200 (IST)

-----Boundary-00=_XGBMGJZXFQQMYJ0CCJD0

Content-Type: Text/Plain

Content-Transfer-Encoding: 7bit

-----Boundary-00=_XGBMGJZXFQQMYJ0CCJD0

Content-Type: audio/vnd.cns.inf1 Content-Transfer-Encoding: base64

Content-Disposition: attachment; filename="48f36.sbc"

Content-Duration: 2 [message attachment]

-----Boundary-00=_XGBMBU3XFQQMYJ0CCJD0--

2.10.10 Deposit Voice Message Example

The following example illustrates the use of a Deposit Voice Message command. In this example, the client deposits an 18-second message.



Message-ID:

<10545552.1131961091850.JavaMail.icassagn@l20050329>

Date: Wed, 21 Dec 2005 16:34:50 +0100 (CET)

From: 5000250@example.com

MIME-Version: 1.0

Content-Type: multipart/mixed; boundary="----

=_Part_6_16713087.1135179290661"

Importance: Normal

Message-Context: voice-message

Content-Duration: 18

Expires: Sat, 31 Dec 2005 00:00:00 +0100 (CET)

-----=_Part_6_16713087.1135179290661 Content-Type: text/plain; charset=us-ascii

Content-Transfer-Encoding: 8bit

Open the attached file

-----=_Part_6_16713087.1135179290661 Content-Type: Audio/wav; codec=g711a Content-Transfer-Encoding: base64 Content-Disposition: attachment; filename="wav 00000002.wav"

Content-Duration: 18 [message attachment]

-----= Part 6 16713087.1135179290661--

© 2010 OMTP Ltd. All rights reserved. No part of this document may be reproduced or transmitted in any form or by any means without prior written permission from OMTP Ltd.

Page 85 of 89 OMTP PUBLISHED

2.10.11 Greeting Message Example

The following example illustrates the use of a greeting message:

X-CNS-Greeting-Type: normal-greeting

Message-ID: <1232456789.example4u@MGU 5>

Date: Thu, 27 Mar 2008 17:37:02 +0200

From: 3333333@system.com To: 1111111@system.com

Subject: append personalised greeting

Mime-Version: 1.0

Content-Type: multipart/mixed;

boundary="---= Part 10 6838114.1062660453543"

Content-Duration: 8

-----=_Part_10_6838114.1062660453543

Content-Type: Audio/AMR;

name="greeting.amr"

Content-Transfer-Encoding: base64

Content-Disposition: attachment; size=3724;

filename="greeting.amr" [message attachment]

-----=_Part_10_6838114.1062660453543--

2.10.12 VS Message Example

The following example illustrates the use of a VS message:

X-CNS-Greeting-Type: voice-signature

Message-ID: <1232456789.example4u@MGU_5>

Date: Thu, 27 Mar 2008 17:37:02 +0200

From: 3333333@system.com To: 1111111@system.com

Subject: append VOICE SIGNATURE

Mime-Version: 1.0

Content-Type: multipart/mixed;

boundary="----=_Part_10_6838114.1062660453543"

Content-Duration: 8

-----=_Part_10_6838114.1062660453543 Content-Type: audio/qcelp; name=vs.qcp Content-Transfer-Encoding: base64

Content-Disposition: attachment; filename=vs.qcp

[message attachment]

----= Part 10 6838114.1062660453543--

© 2010 OMTP Ltd. All rights reserved. No part of this document may be reproduced or transmitted in any form or by any means without prior written permission from OMTP Ltd.





2.11 REFERENCE

The VVM service complies with the following RFC standards:

- RFC Compliance Related to Internet Mail,
- RFC Compliance Related to IMAP4,
- RFC Compliance Related to SMTP.

Also refer to **3GPP TS23.040** Technical realization of Short Message Service (SMS).

2.11.1 RFC COMPLIANCE RELATED TO INTERNET MAIL

The VVM service complies with the following RFCs related to Internet Mail:

- RFC 2045: Multipurpose Internet Mail Extensions (MIME)
 Part One: Format of Internet Message Bodies (renders obsolete RFCs 1521, 1522, 1590),
- RFC 2046: Multipurpose Internet Mail Extensions (MIME)
 Part Two: Media Types,
- **RFC 2195:** IMAP/POP AUTHorize Extension for Simple Challenge/Response,
- RFC 2821: Simple Mail Transfer Protocol (renders obsolete RFCs 821, 974, 1869),
- RFC 2822: Internet Message Format,
- RFC 2831: Using Digest Authentication as a SASL Mechanism.
- RFC 3458: Message Context for Internet Mail,
- RFC 3461: Simple Mail Transfer Protocol (SMTP) Service Extension for Delivery Status Notifications (DSNs),
- RFC 3798: An Extensible Message Format of MIME content-type for Message Disposition Notifications.

2.11.2 RFC COMPLIANCE RELATED TO IMAP4

The VVM service complies with the following RFCs related to IMAP4:

- RFC 2595: STARTTLS Plain text communication protocol to an encrypted TLS or SSL connection
- RFC 3501: Internet Message Access Protocol: Version 4, rev. 1,
- RFC 2087: IMAP4 QUOTA extension,
- RFC 4315: Internet Message Access Protocol (IMAP) -UIDPLUS extension,

Page 87 of 89

^{© 2010} OMTP Ltd. All rights reserved. No part of this document may be reproduced or transmitted in any form or by any means without prior written permission from OMTP Ltd.

• **RFC 5464:** The IMAP METADATA Extension.



2.11.3 RFC COMPLIANCE RELATED TO SMTP

The VVM service complies with the following RFCs related to SMTP:

- RFC 3207: STARTTLS Plain text communication protocol to an encrypted TLS or SSL connection
- RFC 2554: SMTP Service Extension for Authentication,
- RFC 3463: Enhanced Mail System Status Codes for Delivery Reports.

Page 88 of 89



ABBREVIATION	DESCRIPTION
AT	Application Terminated
CLI	Calling Line Identification
DSN	Delivery Status Notification
ECC	Empty Call Capture
IMAP	Internet Message Access Protocol
MDN	Message Disposition Notification
MD5	Message-Digest algorithm 5
MIME	Multi-purpose Internet Mail Extension
MSISDN	Mobile Subscriber Integrated Services Digital Network Number
NUT	New User Tutorial
RFC	Request For Change
SMPP	Short Message Peer to Peer
SMS	Short Message Service
SMSC	Short Message Service Centre
SMTP	Simple Mail Transfer Protocol
SSL	Secure Sockets Layer
TLS	Transport Layer Security
TUI	Telephony User Interface
UDH	User Data Header
vs	Voice Signature
VVM	Visual Voice Mail

OM TP OPEN MOBILE TERMINAL

^{© 2010} OMTP Ltd. All rights reserved. No part of this document may be reproduced or transmitted in any form or by any means without prior written permission from OMTP Ltd.